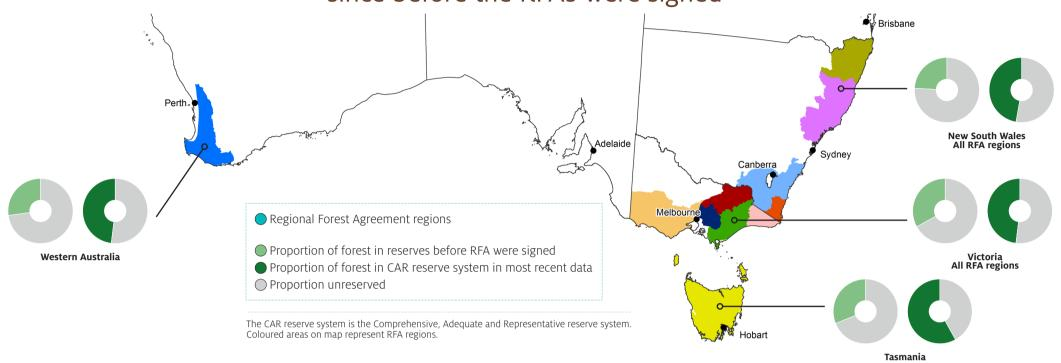


Regional Forest Agreements Reservation and resource availability outcomes

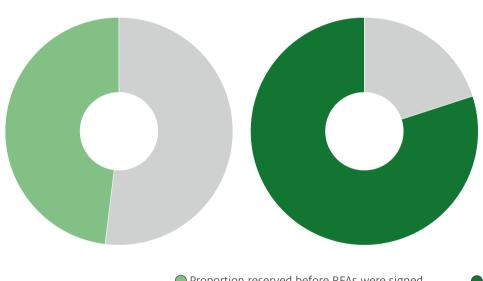
This report presents a compilation of data on changes in reserved areas and forest resource availability in Regional Forest Agreement (RFA) regions, from before signing the RFAs to the most recent data.

The area of **forest ecosystems reserved** in RFA regions has **increased by 86%** since before the RFAs were signed



83% of the area of old-growth forest

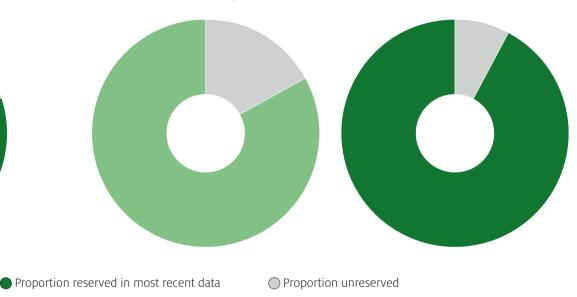
in RFA regions is included in the CAR reserve system in most recent data



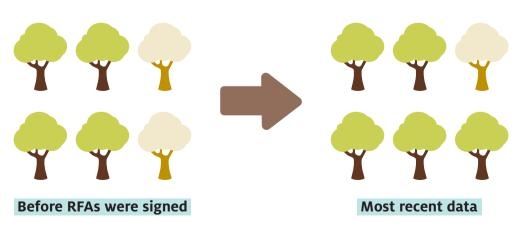
Proportion reserved before RFAs were signed

92% of the area of wilderness

in RFA regions is included in the CAR reserve system in most recent data

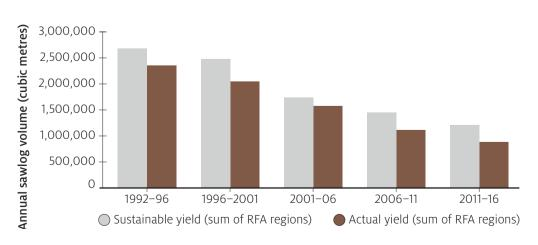


Actual sawlog harvest level has always been below sustainable yield



 $\label{thm:continuous} Green \ trees \ represent \ areas \ not \ harvestable. \ Brown \ trees \ represent \ harvestable \ areas.$

Net harvestable area of forest on public land in RFA regions has reduced from 33% before RFAs were signed to 17% in most recent data



Sustainable yield of sawlogs has **decreased by 55%** since RFAs were signed