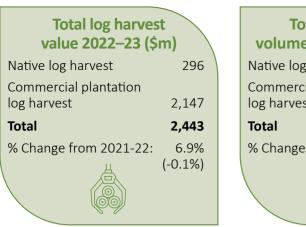




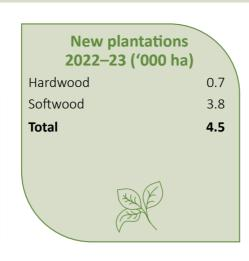
## Australian forest and wood products statistics, **Production to 2022-23**



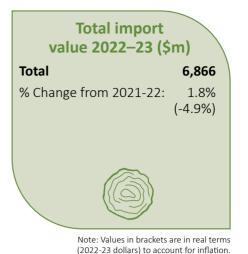
Note: Native log harvest includes native cypress logs

Values in brackets are in real terms (2022-23 dollars)

**Total log harvest** volume 2022-23 ('000 m3) Native log harvest Commercial plantation log harvest 22,483 24,959 % Change from 2021-22 : -3.9%

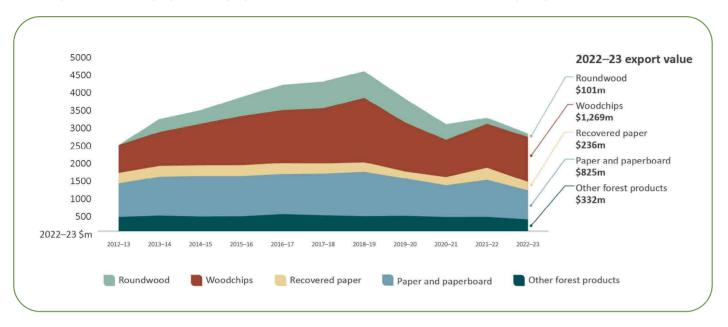




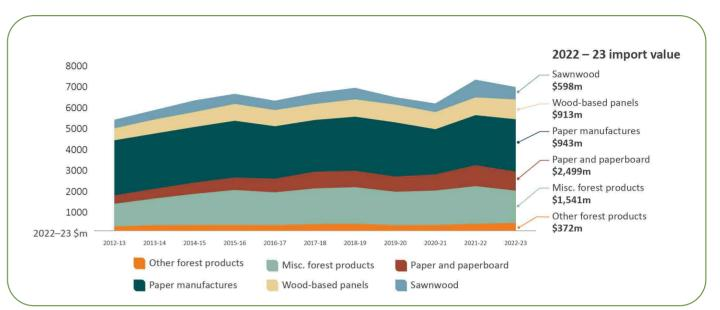




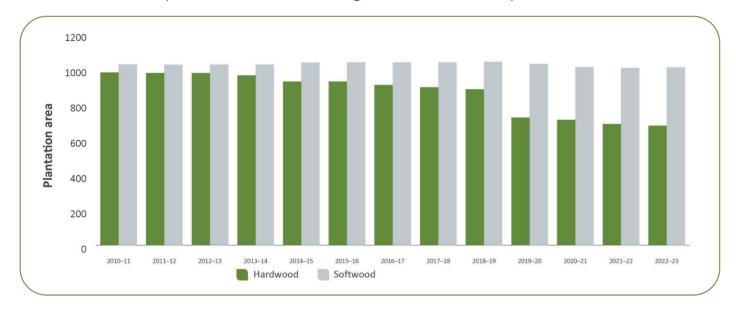
Export value of paper and paperboard declines, with stable woodchip export value.



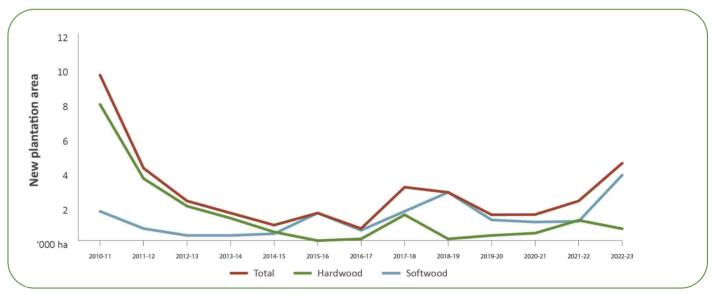
Import value declines as construction activity slows.



Stable softwood plantation area with slowing decline in hardwood plantation area



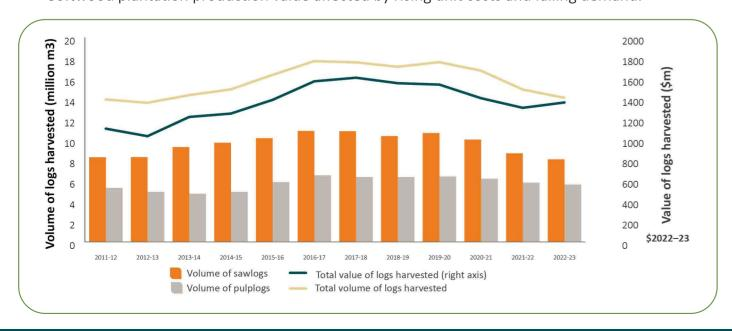
Annual softwood plantation establishment doubled.



Native hardwood production dropped ahead of native harvest changes



Softwood plantation production value affected by rising unit costs and falling demand.



Plantation hardwood production supported by international demand for woodchips.

