



How do I request a direction to be reissued?

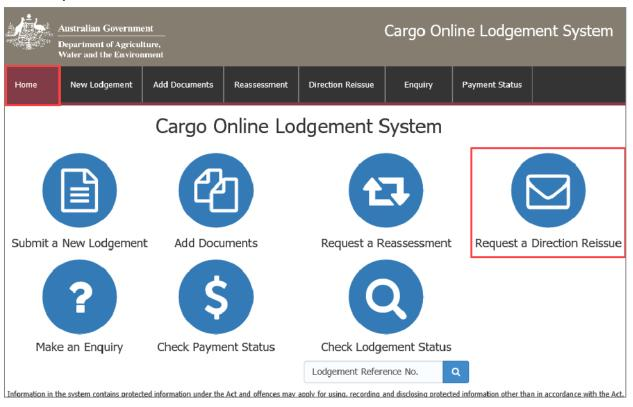
This quick reference guide demonstrates how to request the reissue of a direction that has been previously issued for your consignment. The direction will be sent to the email address that is currently held in Australian Import Management System (AIMS).

1. Request a direction reissue

1.1 Home page

Go to the Cargo Online Lodgement System.

Select Request a Direction Reissue.

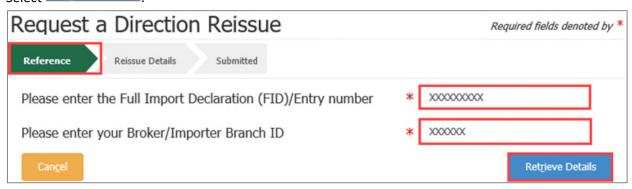


1.2 Entry details

Enter your Full Import Declaration (FID)/Entry number and your Broker /Importer Branch ID.

Your Entry Number is the number allocated from AIMS when you lodge your consignment.

Select Retrieve Details







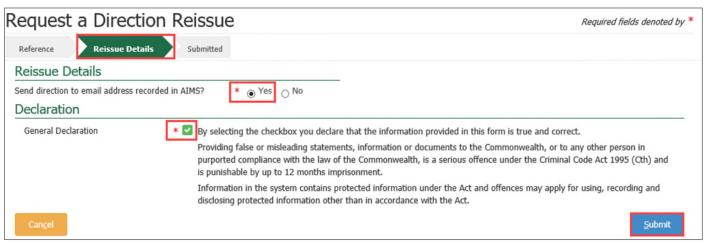
1.3 Reissue details

Using the radio buttons, select **Yes** if you wish to have the direction reissued to your email address recorded in AIMS. If you select **No**, you will be prompted to enter a new **Distribution email**.

1.3.1 Declaration

Select the General Declaration check box to declare that the information provided in this form is true and correct. Read the Privacy statement.

Select Submit

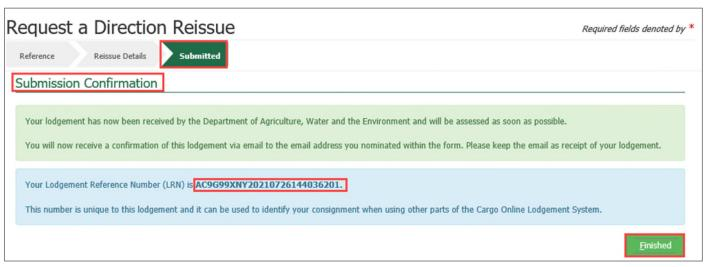


1.4 Submitted

You will receive confirmation that your request has been submitted. Record your **Lodgement Reference Number (LRN)** for future reference.

TIP: This is your unique number that can be used to identify your consignment when using other parts of the Cargo Online Lodgement System.

Select Finished .



NOTE: You will receive an email confirmation from DoNotReply@agriculture.gov.au. This should be kept as a receipt of your lodgement.

Your request is now with the department for action.