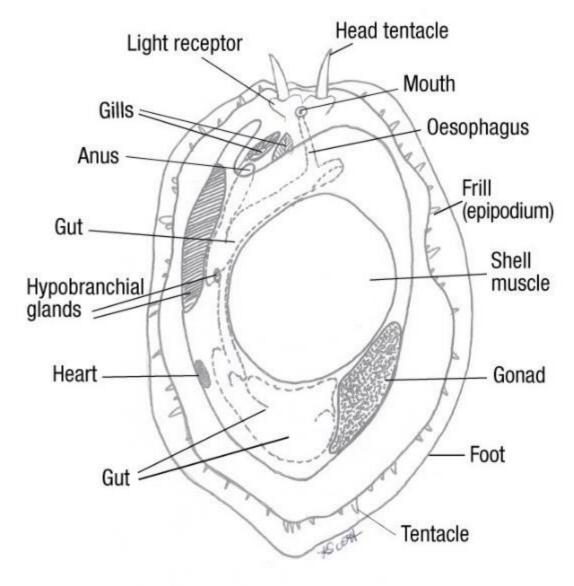
1. Anatomy

Molluscs

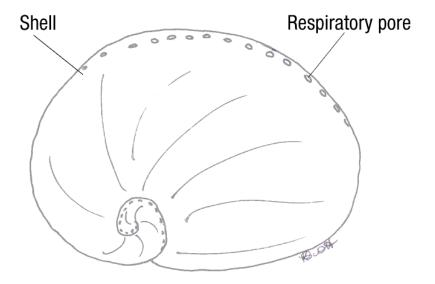
Abalone

Figure 1 Anatomy of abalone (Haliotis sp.)—ventral view



Source: K Scott

Figure 2 Anatomy of abalone (Haliotis sp.)—dorsal view



Source: K Scott

Figure 3 Abalone variations—ventral view

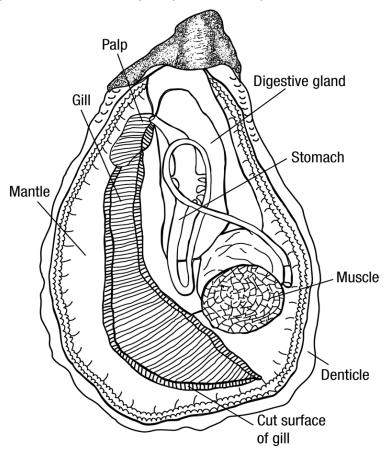


Note: Greenlip abalone, *Haliotis laevigata* (left). Blacklip abalone, *Haliotis rubra* (top right). Hybrid tiger abalone, *Haliotis laevigata* × *H. rubra* (bottom right).

Source: K Scott

Oysters

Figure 4 General anatomy of oyster (Ostrea sp.)



Source: Australian Government Department of Agriculture, Water and the Environment

Figure 5 Healthy European flat oyster (Ostrea edulis)



Source: I Arzul, French Research Institute for Exploration of the Sea